

CHECKED:

## HRL-0250-1 HEATLESS DESICCANT AIR DRYER GENERAL ARRANGEMENT

AT20-537

ANGLES

REV.

FRACTIONS =± 1/4 "

**TOLERANCES UNLESS** 

OTHERWISE SPECIFIED:

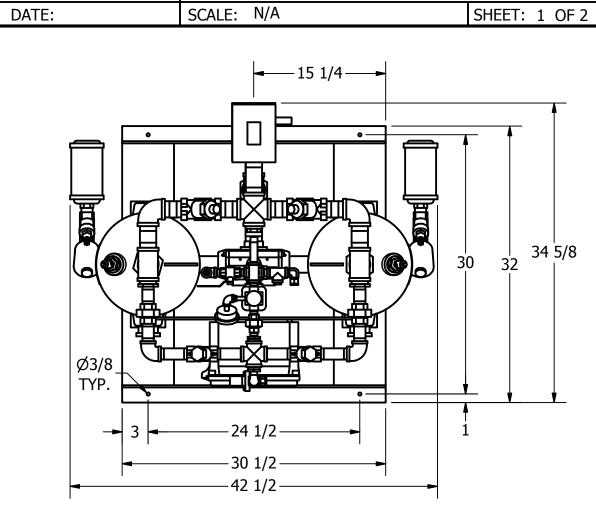
ANGLES =  $\pm$  3° INCHES =  $\pm$  1/2 "

FINISH = 250

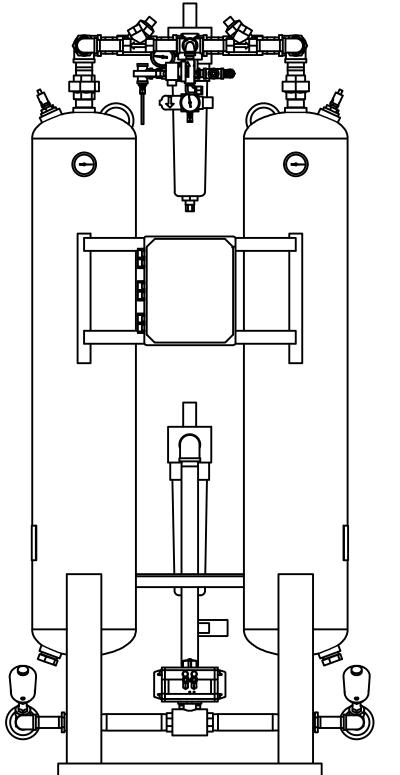
THE SPECIFICATIONS AND DRAWINGS DISCLOSED HEREIN ARE THE SOLE PROPERTY OF ALTEC AIR, AND SHALL NOT BE COPIED OR USED AS THE BASIS FOR SALE OR MANUFACTURE WITHOUT EXPRESS WRITTEN PERMISSION.

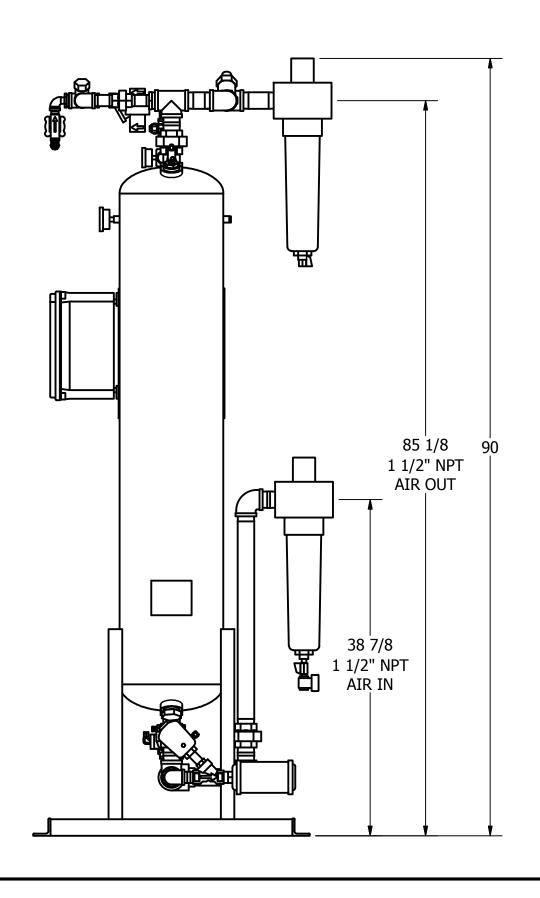
REVISION LOG

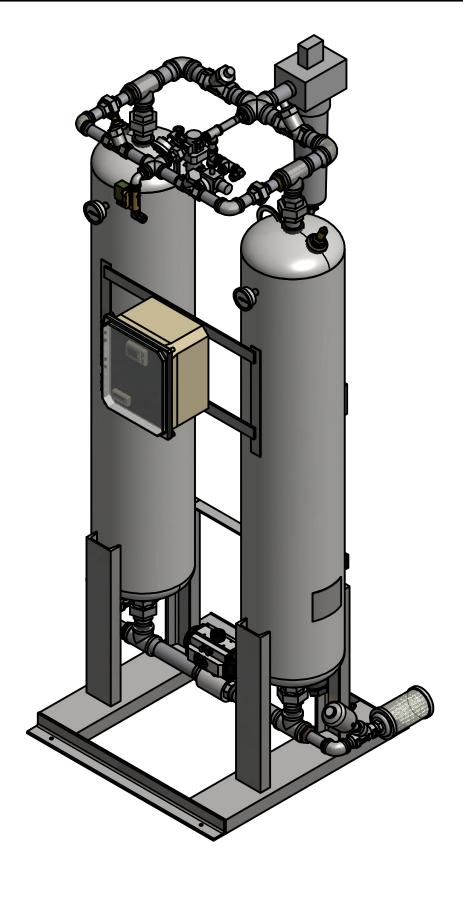
I	REV.	ECO.	DESCRIPTION	DATE	APPROVED		
I	Н	0991	PRODUCTION UPDATES	7/16/2020	WS		



DRAWING NO.







## **PRELIMINARY**



DATE:

CHECKED:

## HRL-0250-1 HEATLESS DESICCANT AIR DRYER GENERAL ARRANGEMENT

SHEET: 2 OF 2

DRAWING NO. AT20-537

REV.

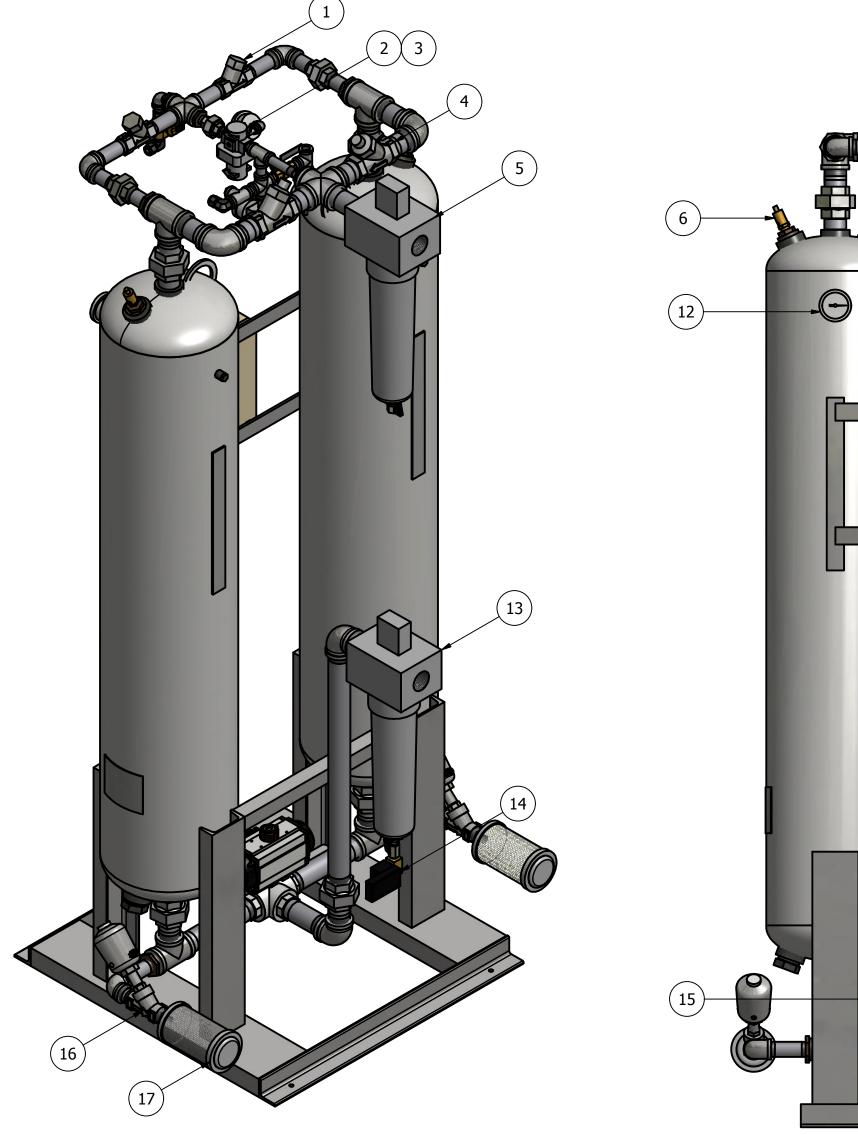
TOLERANCES UNLESS OTHERWISE SPECIFIED:

FRACTIONS =  $\pm$  1/4 "
ANGLES =  $\pm$  3°

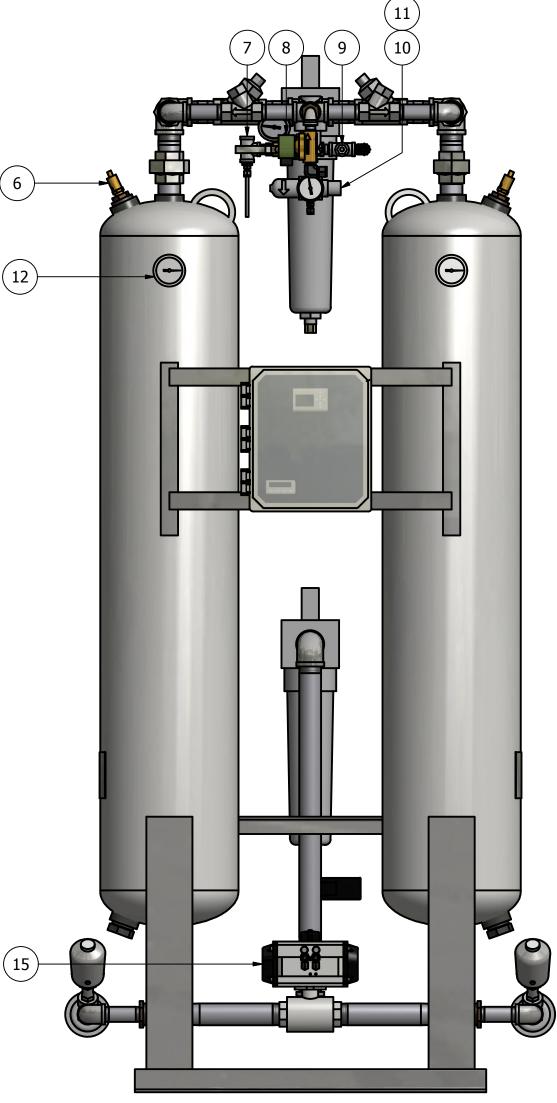
INCHES =  $\pm$  1/2 " FINISH = 250 THE SPECIFICATIONS AND DRAWINGS DISCLOSED HEREIN ARE THE SOLE PROPERTY OF ALTEC AIR, AND SHALL NOT BE COPIED OR USED AS THE BASIS FOR SALE OR MANUFACTURE WITHOUT EXPRESS WRITTEN PERMISSION.

	REVISION LOG					
٧.	ECO.	DESCRIPTION	DATE	APPROVED		
1	0991	PRODUCTION UPDATES	7/16/2020	WS		

PARTS LIST		
ITEM	QTY	DESCRIPTION
1	2	CHECK VALVE, PURGE
2	1	PRESSURE REGULATOR, PURGE
3	1	PRESSURE GAUGE, PURGE
4	2	CHECK VALVE, OUTLET
5	1	PARTICULATE AFTER-FILTER
6	2	RELIEF VALVE, TANK
7	1	DEW POINT MONITOR (OPTIONAL)
8	1	SOLENOID VALVE, REPRESS
9	1	MOISTURE INDICATOR
10	1	PRESSURE REGULATOR, CONTROL
11	1	PRESSURE GAUGE, CONTROL
12	2	PRESSURE GAUGE, TANK
13	1	COALESCER PRE-FILTER
14	1	TIMED DRAIN
15	1	3 WAY BALL VALVE, INLET
16	2	ANGLE BODY VALVE, EXHAUST
17	2	MUFFLER, EXHAUST
18	275 LBS	DESICCANT



SCALE: N/A



**PRELIMINARY**